

PAGE 1

W852

Build Your Skills Dishcloth Set Knit

Skill Level:

EASY

Designed by Shannon Dunbabin



- US 6 (4.0 mm) knitting needles
- Yarn needle

#12 (Mint)





W852

Nifty Cotton

Build Your Skills Dishcloth Set—Knit | by Shannon Dunbabin

Gauge:

24 sts x 48 rows = 2" (5 cm) blocked in garter stitch

Abbreviations:

BO	= Bind off
CO	= Cast on
К	= Knit
Kfb	= Knit into front and back loop (increase)
K2tog	= Knit 2 stitches together
Р	= Purl
pm	= Place marker
SSK	= Slip, slip, knit the two slipped stitches together
St(s)	= Stitch(es)
YO	= Yarn over

Dishcloth 1 – Garter Stitch

CO 36 sts K all rows until 6" from CO edge. BO all sts. Weave in ends, block to 6" square.

Dishcloth 2 – Stockinette Stitch

CO 36 sts

K for 4 rows

Start pattern: Row 1 – K Row 2 - K2, P to last 2 sts, end K2 Repeat Rows 1-2 until almost desired length.

K for 4 rows

Bind off all sts.

Weave in ends, block to 6" square.







W<u>852</u>

Nifty Cotton

Build Your Skills Dishcloth Set—Knit | by Shannon Dunbabin

Dishcloth 3 – Moss Stitch

CO 36 sts

Rows 1-2: *K1, P1, repeat from * to end of row Row 3-4: *P1, K1, repeat from * to end of row

BO all sts.

Weave in ends, block to 6" square.

Dishcloth 4 – Garter Eyelet

CO 36 sts

Rows 1-3: K

Row 4: K2, *[YO, K2tog], repeat from * to last 2 sts, end K2 Rows 5-7: K Row 8: K2, *[SSK, YO], repeat from * to last 2 sts, K2

Repeat Rows 1-8 until almost desired length. Work Rows 1-3 one more time. K for 4 rows.

BO all sts

Weave in ends, block to 6" square.

Dishcloth 5 – Diagonal

CO 3

Row 1: Sl1, Kfb, K1 Row 2: Sl1, K1, Kfb, K1

Main Pattern Increase

Rows 1-2: Sl1, K1, Kfb, K to end of row Rows 3-4: Sl1, K1, Kfb, P to last 2 sts, end K2


Main Pattern Decrease

Rows 1-2: Sl1, K2tog, K to end of row Rows 3-4: Sl1, K2tog, P to last 2 sts, end K2

Continue until 5 sts left

Sl1, K2tog, K1

Bind off remaining 3 sts Weave in ends, block to 6.5" square.



Nifty Cotton Build Your Skills Dishcloth Set—Knit | by Shannon Dunbabin

Dishcloth 6 – Mitered Square

CO 70 Set-up: K35, pm, K35

Pattern: Row 1: K to 2 sts before marker, K2tog, sm, SSK, K to end of row Row 2: K

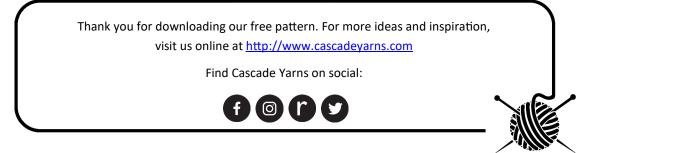
Repeat Rows 1-2 until 4 sts left

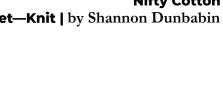
Finishing row1: K2tog, SSK

BO all sts

Weave in ends, block to 7" square.







(AS(ADE)

W852